


# MX-7580N/MX-6580N Digital Full Colour Multifunctional System



You want centralised print management and professional colour print quality /This is Why our MFPs let anyone create great results.

# You need great results and maximum efficiency /This is Why the MX-7580N & MX-6580N give you the control to boost your productivity.

Managing your professional print needs in-house can deliver significant cost and control advantages. But working with complex devices can cause unnecessary inefficiencies.

When Sharp designed the MX-7580N & MX-6580N MFPs we did it with ease of use in mind. We've given you control of fast, powerful and intuitive MFPs, with speeds of 75ppm and 65ppm, and print quality that endures throughout the whole print run. With these highly productive MFPs, large and complex jobs can be completed in just minutes, and your costs can be brought under control.

### Flexible and customisable

Thanks to features such as the customisable touchscreen control panel with its intuitive controls, the MX-7580N & MX-6580N eradicate the need for trained print operators and enhance everyone's productivity. Accessible as a networked device, or via direct USB input, these MFPs are also equipped to work with a range of public cloud services.

## Print faster and smarter

A powerful management console, the MX-PE12 Fiery Print Server Option, gives users centralised control over their high volume print runs. Using industry-leading EFI Fiery FS200 system software, which will work with existing Fiery networks and other MFPs, performance and processing time are both improved. Whether previewing jobs, checking their progress, or scheduling reprints, even the most complex and demanding jobs can be managed quickly and easily.

### Enduring quality for all your print needs

Colour reproduction is more vivid and true-to-life than previous models, fine lines are rendered accurately, and any colour adjustments needed are made automatically without stopping the print job.

# OUTSTANDING QUALITY & EFFICIENCY







# Technology should work for you /This is Why our printers are so easy to use.

We've designed the MX-7580N & MX-6580N with one thing in mind - ease of use that gives everyone exceptional production capabilities. From the advanced print settings, which make managing paper properties simple, to the intuitive controls, that bring simplicity to the most complex operations, even when printing on embossed paper or creating banners.

The large 10.1-inch touchscreen control panel has an intuitive interface, common to all Sharp MFPs, to make navigating through print jobs simple and efficient; being able to view and edit jobs before printing means you can reduce errors and enhance efficiency. The user interface can also be displayed on a remotely\* connected PC or a networked display unit.

There's also a keyboard available as an optional extra, to make data entry as hassle-free as possible.

Sharp understands real ease of use means greater control, which is why users can create their own home screens with drag-anddrop icons, adding unique backgrounds and shortcuts to their favourite and most frequently used features, making repetitive tasks fast, efficient and above all easy.

#### Fast, flexible, convenient

Occasional users and even visitors can also enjoy the benefits of the MX-7580N & MX-6580N thanks to simple, walk-up print and scan features. A front-mounted USB port enables printing direct from a memory stick, with support for direct printing of common file formats (including pptx, xlxs, docx, PDFs and various graphics files). The contents of the memory stick appear as thumbnails on the touchscreen display, eliminating the need to be networked to the printer in order to use it.

Thanks to a single sign-on option, you can also scan to or print from a range of public cloud services such as Google Drive, OneDrive for Business, and Sharepoint. You can also print conveniently from a mobile with the Sharpdesk Mobile software.



SIMPLE, WALK-UP PRINT/SCAN DIRECT FROM FRONT MOUNTED USB PORT

# FULLY CUSTOMISABLE 10.1" TOUCHSCREEN CONTROL PANEL



# Optimising business efficiency

We also created a range of Optimised Software Solutions to help reduce costs, increase efficiency and improve security. You can boost productivity and enhance profitability with any of our printing, scanning, mobile or workflow solutions; coupled with our Cloud Portal Office and you'll see productivity elevated right across the workgroup.

Cloud Portal Office is our award-winning business-class collaboration service, which connects phones, tablets, PCs, Sharp MFPs and our BIG PAD interactive whiteboards in a single, seamless information environment. In other words, everyone gets on-demand, walk-up access to every document that's stored in the Cloud.

# Technology should help you get the job done /This is Why our printers make ease of use and productivity a priority.

The MX-7580N & MX-6580N have been designed to make light work of high volume print jobs, and are fast enough and robust enough for the most demanding office environments. Scanning can take place at up to 200 two-sided original sheets per minute, which, combined with the impressive print speeds, mean you get the job done on time every time.


These MFPs have been built with endurance in mind too. With a paper capacity that can be expanded from 3,100 up to 8,500 sheets, they can take on the longest of print runs with ease. You can even replenish paper and toner mid-job, without interrupting the print run. And thanks to Sharp's Developer Refresh System, which discharges old developer gradually and continuously replaces it with new developer, you get stable print quality from the first page to the last.

Additional large capacity and bypass trays allow for the smooth production of a wide variety of professionally finished documents, including banner printing, plus an extensive range of finishing options making it easier to tackle more jobs in-house.

# **Finishing options**

- Standard paper widths from A5 to A3
- Multi-folding unit for Z, C, accordion, double and half-folds
- Saddle-stitch finisher for easy booklet making
- Punch-unit; for bound and hole punched documents
- 100-sheet staple finisher for thick, neatly presented documents
- Trimming module for trimming up to 20 sheets at a time
- Large capacity and bypass trays for smooth handling of wide range of paper

# MULTICROP FUNCTION SCANS DIFFERENT SIZED DOCUMENTS SIMULTANEOUSLY



# DURABLE FINISHING OPTIONS & LARGE PAPER CAPACITY











# **Cutting through complexity**

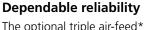
A range of advanced functions, such as automated scanning, business card scanning, OCR and multicrop, have been included to improve productivity and efficiency. High performance twinned with an intuitive interface and commonsense controls, will help everyone in your office produce great printed documents time after time.

# Productivity is a must for a return on your investment /This is Why our printers are built to run at full speed over long periods.

Productivity without reliability can lead to disappointment. With that in mind, the rigid, high-quality construction of the MX-7580N & MX-6580N support any busy working environment, where high-performance, high-volume printing with minimum downtime is required.

STATUS INDICATOR ENSURES OFFICE

PRODUCTIVITY REMAINS HIGH



The optional triple air-feed\* system of the MX-7580N & MX-6580N means smooth paper handling with significant advantages over conventional roller feed systems. This prevents some of the most common problems such as jams and multi-feeds, and improves reliability when working with a variety of paper stock.

#### Easy maintenance access

Maintenance is an important consideration when choosing the right printer. Every minute of maintenance-related downtime is a minute of productivity lost. So with Sharp, you'll find that all the routine maintenance areas can easily be accessed from the front of the machine, reducing the time it takes to clear a paper jam or change toner.

Mounted on a mast that can be seen from across the room, the optional status lamp remains green when everything is OK, but turns red if intervention is required. It's a simple concept but evidence of design values that can make a real difference to office productivity.



EASY ACCESS TO KEY MAINTENANCE AREAS

# Your data is incredibly valuable /This is Why Sharp works hard to keep it protected.

Sharp uses industry-leading security, including robust user authentication and four progressively comprehensive layers of protection, to protect your network and your all-important data.

SSL/TSL, IPsec, and network protocol filtering are implemented as standard, and it's easy to increase your security further with administrator-level password protection, encrypted storage, and secure data erasure. In addition, Sharp's Data Security Kit option means your job data is automatically encrypted before it is stored on the printer, and once completed that data is erased by 10 automatic overwrites. Plus, with Sharp Document Control\*1 to prevent documents originating from the MX-7580N & MX-6580N being scanned or copied on another Sharp MFP, you can be assured of even greater document security.

### Multiple layers of protection

Making it easy for people to use these MFPs is important, but you also need the ability to restrict access at certain times. Thanks to IP/ MAC address filtering, you can manage and restrict users and devices. A further layer of security is applied via S/MIME message signing and encryption to facilitate secure email communication.

For even greater protection, as required by Government, Military and Legal organisations, your IT Administrator can permanently enable\*<sup>2</sup> our fourth mode, which conforms to the Hard Copy Device Protection Profile (HCD PP\*<sup>3</sup>) standard.

There is also an option to embed a watermark, such as "Confidential" or "Not for Copy," onto a document, which can be an important feature for users in certain industry sectors.

#### Secure document control

Although malicious attacks are high profile, another potential threat to data security can come from simply leaving confidential documents in the output tray where they could be seen by other users. The MX-7580N/MX-6580N prevent this by letting you protect your print job with a print release password, holding the job in a secure print queue until you enter your password at the control panel of the MFP.

Nothing gets left out in the open. Nothing gets mislaid.



FOUR PROGRESSIVELY COMPREHENSIVE LAYERS OF PROTECTION

\*1 Requires Data Security Kit option \*2 Once enabled some functions may not be available

\*3 HCD PP ver. 1.0 - non CC

# We share people's concerns for the environment /This is Why Sharp uses greener technology from design to delivery.

At Sharp, we take our environmental responsibilities seriously and want to help our customers do the same. Whether you have implemented your own formal environmental policy or you just want to reduce the waste of energy and other resources, you can be sure that the MX-7580N & MX-6580N will support your environmental goals. Using past usage patterns, these MFPs will assess how long they should wait between jobs before going into automatic shut-off mode.

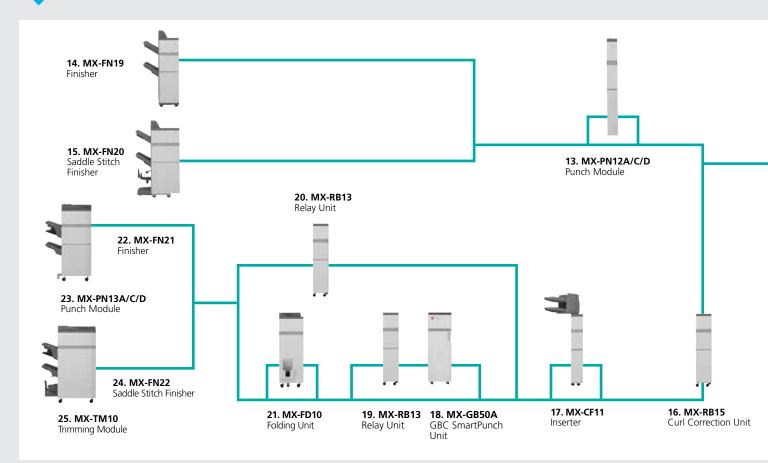
Other environmentally-aware features include a scanner equipped with energy-efficient LEDs for lower power consumption, and an Eco Scan mode which prevents the fuser from being heated when the printer is being used for scanonly jobs, saving energy for where it's needed most.





ENVIRONMENTALLY FRIENDLY - RECOMMENDS BEST PRINT/SCAN SETTING TO SAVE ON PAPER & TONER

# Configuration Examples



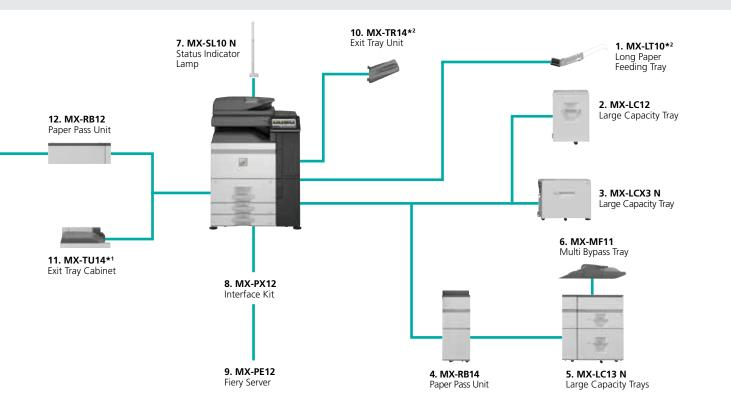
# CONFIGURATION

EXAMPLE 1: IDEAL FOR USE IN HIGH PRINT-TURNOVER ENVIRONMENTS, SUCH AS SCHOOLS AND COLLEGES, OR BUSY OFFICES



- A4 or A3 paper handling
- SRA3 and 300 g/m<sup>2</sup> via bypass tray
- 6,600-sheet paper capacity (MX LC12)
- 4,000-sheet finisher (MX-FN19)
- 50-sheet stapling
- 2 or 4 hole punching (MX-PN12A/C/D)

# Configuration Examples



\*1: Required for min. configuration \*2: Cannot be used with MX-RB14, MX-LC13 N, and MX-MF11

CONFIGURATION EXAMPLE 2: IDEAL FOR PROFESSIONAL QUALITY IN-HOUSE LIGHT PRODUCTION PRINTING



- A4, A3 or SRA3 paper handling
- 8,500-sheet paper capacity (MX-LC13N & MX-MF11)
- 4,000-sheet saddle stitch finisher (MX-FN22)
- 100-sheet stapling
- 20-sheet folding unit (MX-FD10)
- 2 or 2/4 hole punching (MX-PN13A/C/D)
- Trimming capabilities (MX-TM10)
- Inserter (MX-CF11)
- Curl correction (MX-CF11)
- Fiery Server (MX-PX12, MX-PE12)
- Status Indicator (MX-SL10 N)

# **Base Unit**

MX-KB13 Keyboard

**1. MX-LT10 Long Paper Feeding Tray** Recommended for banner printing.

**2. MX-LC12 Large Capacity Tray** (A4) Cannot be installed with MX-LCX3 N or MX-LC13 N.

**3. MX-LCX3 N Large Capacity Tray** (A3) Cannot be installed with MX-LC12 or MX-LC13 N.

**4. MX-RB14 Paper Pass Unit** (between machine and MX-LC13 N. Must be installed with MX-LC13 N.

5. MX-LC13N Large Capacity Tray (2 drawers) Cannot be installed with MX-LC12 or MX-LCX3 N.

6. MX-MF11 Multi Bypass Tray (for MX-LC13 N).

7. MX-SL10N Status Indicator lamp

8. MX-PX12 Interface Kit Requires MX-PE12.

**9. MX-PE12 Fiery Server** Requires MX-PX12.



Long paper feeding tray





**10. MX-TR14 Exit Tray Unit** Cannot be installed with MX-RB14, MX-LC13 N and MX-MF11.

**11. MX-TU14 Exit Tray Cabinet** Required if MX-RB12 is not installed.

**12. MX-RB12 Paper Pass Unit** (for main machine) Required if MX-TU14 is not installed and any of the finishers are required.

**13. MX-PN12A/C/D Punch Module** (A: 2, C: 4, D: 4 wide) Requires MX-FN19 or MX-FN20.

#### 14. MX-FN19 Finisher

(4k - 50-sheet staple) A3 - B5 (offset/staple), SRA3 - A5R (non offset) Upper tray: 1,550 sheets\* Lower tray: 2,450 sheets\* 50-sheet\* staple capacity (front, rear or 2 point stitching). Requires MX-RB12. Cannot be installed with MX-FN20, MX-FN21 or MX-FN22.

### 15. MX-FN20 Saddle Stitch Finisher

(4k - 50-sheet staple)
A3 - B5 (offset/staple), SRA3 - A5R (non offset)
Upper tray: 1,550 sheets\*
Lower tray: 2,450 sheets\*
50-sheet\* staple capacity
(front, rear or 2 point stitching)
Saddle stitch tray: 10 sets (11-15 sheets),
20 sets (6-10 sheets), 25 sets (1-5 sheets).
Max 15 sheets per set.
Requires MX-RB12. Cannot be
installed with MX-FN19. MX-FN21 or MX-FN22.

**16. MX-RB15 Curl Correction Unit** Required if MX-FN21 or MX-FN22 is installed.

**17. MX-CF11 Inserter** (200-sheet x 2 bin) Requires MX-RB12 and MX-RB15 as well as MX-FD10 or MX-RB13. Cannot be installed with MX-FN19 or MX-FN20.

# 18. MX-GB50A GBC SmartPunch Unit

Requires MX-RB13 and either MX-FN21 or MX-FN22

Paper size A4 Available die sets: 21 holes, Plastic Comb 20 holes, Plastic Comb 47 holes, Color Coil 23 holes, Wire 2:1/Square 23 holes, Wire 2:1/Round 34 holes, Wire 3:1/Square 34 holes, Wire 3:1/Round 12 holes, VeloBind 34 holes, PloClick 2 holes/Round (8mm pin) 4 holes/Round (8mm pin) 2 holes/Round (6.5mm pin) 4 holes/Round (6.5mm pin) 4 holes Scandinavian

Custom die sets also available on request Requires MX-RB13 and either MX-FN21 or MX-FN22





MX-FN20 Saddle Stitch Finisher



Inserter









2 hole



Color Coil®



19. MX-RB13 Relay Unit (between 100-sheet staple finisher and inserter). Must be installed if MX-GB50A is not required.

### 20. MX-RB13 Relay Unit (between 100-sheet staple finisher and inserter).

Must be installed if MX-FD10 is not required.

21. MX-FD10 Folding Unit

Can only be installed with MX-FN21 or MX-FN22. Must be installed if MX-RB13 is not required.



Folding unit

22. MX-FN21 Finisher (4k - 100-sheet staple) A3 - B5 (offset/staple), SRA3 - A5R (non offset) Upper tray: 1,500 sheets\*

Middle tray: 250 sheets\* Lower tray: 2,500 sheets\* 100-sheet\* staple capacity (front, rear or 2 point stitching) Requires MX-RB12 and MX-RB15. Cannot be installed with MX-FN19, MX-FN20 or MX-FN22.



MX-FN21 Finisher

23. MX-PN13A/C/D Punch Module (A: 2, C: 2/4, D: 4 wide) Requires MX-FN21 or MX-FN22.

# 24. MX-FN22 Saddle Stitch Finisher

(4k - 100-sheet staple) A3 - B5 (offset/staple), SRA3 - A5R (non offset) Upper tray: 1,500 sheets\* Middle tray: 250 sheets\* Lower tray: 2,500 sheets\* 100-sheet\* staple capacity (front, rear or 2 point stitching) Saddle stitch tray: 5 sets (16-20 sheets), 10 sets (11-15 sheets), 15 sets (6-10 sheets), 25 sets (1-5 sheets). Max 20 sheets per set. Requires MX-RB12 and MX-RB15. Cannot be installed with MX-FN19, MX-FN20 or MX-FN21.

#### 24. MX-FN22 Saddle Stitch Finisher

(4k - 100-sheet staple) A3 - B5 (offset/staple), SRA3 - A5R (non offset) Upper tray: 1,500 sheets\* Middle tray: 250 sheets\* Lower tray: 2,500 sheets\* 100-sheet\* staple capacity (front, rear or 2 point stitching) Saddle stitch tray: 5 sets (16-20 sheets), 10 sets (11-15 sheets), 15 sets (6-10 sheets), 25 sets (1-5 sheets). Max 20 sheets per set. Requires MX-RB12 and MX-RB15. Cannot be installed with MX-FN19, MX-FN20 or MX-FN21.



MX-FN22 Saddle Stitch Finisher

## 25.MX-TM10 Trimming Module

Can only be installed with MX-FN22.

### Faxing

**MX-FWX1 Internet-Fax Expansion Kit MX-FX15 Fax Expansion Kit** 

Printing **MX-PF10 Barcode Font Kit** 

Scanning **AR-SU1 Stamp Unit** Marks already scanned documents for checking.

# Security

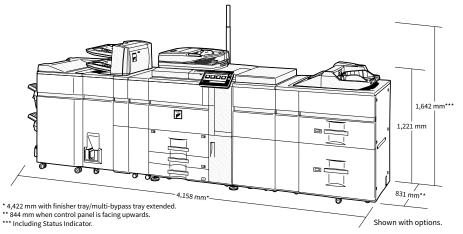
MX-FR55U\* Data Security Kit (non common criteria version)

Sharpdesk Licenses MX-USX1/X5/10/50/A0 1/5/10/50/100-License Kit

Sharp OSA® **MX-AMX1** Application Integration Module

\* Available at a later date

# ē



# Specifications

#### General

Copier

ppm/cpm) (Max) <b>A4*1 A3</b> 75 36 65 33	
r size (Min-Max)	
A4	
B5R - A3W	
A5R*2 - A3W	
A5R*2 - SRA3	
ŋ/m²)	
60 - 105	
60 - 220	
55 - 300	
-MF11) 55 - 220	
MX-LCX3 N) 60 - 220	
55 - 300	
ASR*2 - SRA3 //m²) 60 - 105 60 - 220 55 - 300 -MF11) 55 - 220 MX-LCX3 N) 60 - 220	

<b>Paper capacity</b> (Std – Max) Sheets Drawers	3,100 – 8,500 4 – 6 (plus multi bypass tray)
Warm-up time*3 (seconds)	55
Duplex	Standard
<b>Memory</b> Copier/Printer (shared) HDD* <sup>4</sup>	6 GB 1 TB
Power requirements	Rated local AC voltage ±10%, 50/60 Hz
Power consumption (kW) (Max)	3.84
Dimensions (mm) (W x D x H)	845 x 844 x 1,221
Weight (kg)	211

Copici		
Original paper size (Max)	A3	
First copy time*5 (sec) MX-7580N MX-6580N	<b>Full Colour</b> 5.1 5.6	<b>B&amp;W</b> 3.7 4.0
Continuous copies (Max)	9,999	
Resolution (dpi) Scan (colour) Scan (B/W) Print (colour) Print (B/W)		nt) x 600 (depending on copy mode) 00 dpi, 9,600 (equivalent) x 600 dpi
Gradation levels	256	
Zoom range (%)	25 – 400 (25 – 200 using [	OSPF) in 1% increments
Preset copy ratios	10 (5R/5E)	
Network Printe	r	
Resolution (dpi)	1200 x 1200, 600 x 600, 9,	600 (equivalent) x 600
Interface	USB 2.0 (host, high speed),	10Base-T / 100Base-TX / 1000Base-T
Supported OS		12, 2012 R2, 2016 / Windows Vista® / 1 / Windows 10 / Mac OS X, 10.6, 10.7, 10.8, Sierra
Network protocols	TCP/IP	
Printing protocols	LPR, Raw TCP (port 9100), F FTP for downloading print fi	POP3 (e-mail printing), HTTP, iles, IPP, SMB, WSD
PDL Std	PCL6 Emulation, Adobe® Po	stScript® 3™
Available fonts PCL Genuine Adobe® PostScript® 3™	80 139	

Wireless LAN	
Compliant regulation	IEEE802.11n/g/b
Access mode	Infrastructure mode, Software AP mode
Security	WEP, WPA Personal, WPA Enterprise * <sup>6</sup> , WPA2 Personal, WPA2 Enterprise * <sup>6</sup>
Preset copy ratios	10 (5R/5E)

#### Notes

\*1: Long-edge feeding, \*2: Only short-edge feeding can be used with A5 paper, \*2: At rated voltage, 23°C (73.4°F). May vary depending on operating conditions and environment. \*6: HDD capacity depends on procurement and sourcing status, \*5: Short-edge feeding of A4 sheets from Znd paper tray, using document glass, without Auto Colour Selection and Auto Colou mode, MFP in fully ready condition. May vary depending on proeximation condition, may vary depending on the scanned area. \*6: Colour/greyscale only. \*5: Storage capacity will vary depending on the type of document and the scan settings. \*\*\*: Requires going on MK-FKIS, \*1: Based on Sharry's standard charvin with approx. 700 characters (A4 or 8 ½\* x 11° long-edge feeding) at standard resolution in Super G3 mode, 33,600 bps, JBIG compression.

suandard resolution in Super G3 mode, 33,600 bps, JBIG compression. Design and specifications are subject to change without prior notice. All information was correct at time of print. The ENERGY STAR logo is a certification mark and may only be used to certify specific products that have been determined to meet the ENERGY STAR programme requirements. ENERGY STAR is a US registered mark. Windows, Windows XP, Windows Sterver and Windows Vista are registered trademarks of Microsoft Corporation All other company names, product names, and logotypes are trademarks or registered trademarks of their respective owners. @Sharp Corporation April 2017 Job: (18006). Ref. Brochure MX-7580N / MX-6580N. All trademarks acknowledged. E&OE.

0.000	
Scan method	Push scan (via operation panel) Pull scan (TWAIN-compliant application)
<b>Resolution</b> (dpi) Push scan Pull scan	100, 150, 200, 300, 400, 600 75, 100, 150, 200, 300, 400, 600 50 - 9,600 via user setting* <sup>7</sup>
File formats	TIFF, PDF, PDF/A-1b, encrypted PDF, XPS, compact PDF* <sup>8</sup> , JPEG <sup>*8</sup> , XPS, searchable PDF, Office Open XML, (pptx, xlsx, docx), txt (TXT), rich text (RTF)
Scan destinations	Scan to e-mail, desktop, FTP server, network folder (SMB), USB memory, HDD
Scanner utilities	Sharpdesk
Document Filing	

Scanning

Document filing capacity*9	(pages/or files)
Main folder & Custom Folder Quick file folder	35,000 or 5,000 10,000 or 1,000
Stored jobs	Copy, print, scan, fax transmission*10
Storage folders	Quick folder, main folder, custom folder (max.1,000)
Confidential storage	Password protection

Fiery® Print Se	erver (optional MX-PE12 and MX-PX12 required)
Server type	Embedded server
System software	Fiery FS200
CPU type	Intel® Pentium® G1820, 2.7 GHz
Memory	2GB RAM, 500GB HDD
Supported OS	Windows Server® 2008, Windows Server® 2008 R2, Windows Server® 2012, Windows Server® 2012 R2, Windows Server® 2016, Windows Vista®, Windows® 7, Windows® 8.1, Windows® 10, Mac OS X 10.7, 10.8, 10.9, 10.10, 10.11, macOS Sierra
Interface	Gigabit Ethernet
Power requirements	100 V to 240 V, 50/60 HZ
Power consumption kW (Max).	0.18
Dimensions (mm) (W x D x H)	271.5 x 296.9 x 89.4
Weight (approx) (kg)	5.6
Fax (requires optio	nal MX-FX15)
Compression method	MH/MR/MMR/JBIG
Communication protocol	Super G3
Transmission time*11 (seconds)	Less than 3
Modem speed (bps)	33,600 – 2,400 with automatic fallback
<b>Transmission resolution (dpi)</b> Std Ultra Fine	203.2 x 97.8 406.4 x 391
Recording width	A5 – A3
Memory (GB) (Min - Max)	1
Grey scale levels	256



Inspiring ideas from technology

www.sharp.co.uk



SHARP BUSINESS SYSTEMS UK PLC 4 FURZEGROUND WAY STOCKLEY PARK UXBRIDGE, MIDDLESEX, UB11 1EZ

TEL: 020 8734 2000